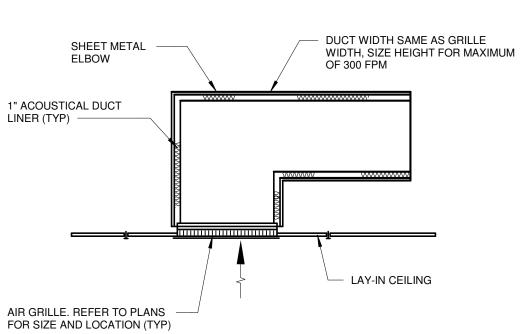
NOTES:

1. DELETE INSULATION STAND-OFF ON DUCTWORK WITHOUT EXTERIOR INSULATION.
DETAIL SHOWS SHOWS SINGLE BLADE DAMPER. DAMPER INSULATION SHALL BE
SIMILAR FOR MULTI-BLADE DAMPERS & ROUND DAMPERS.

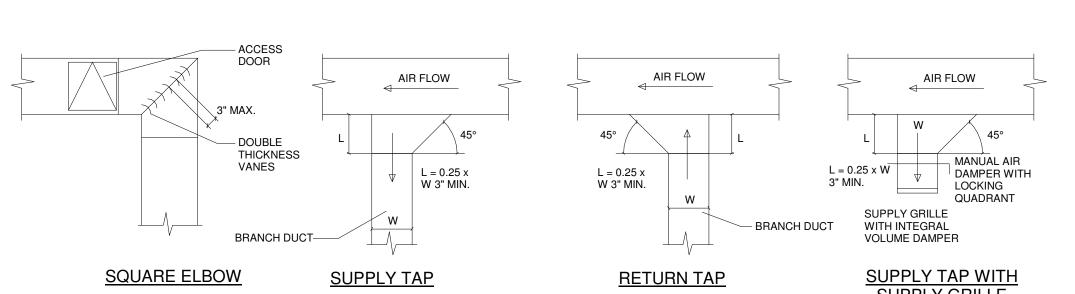
VOLUME DAMPER

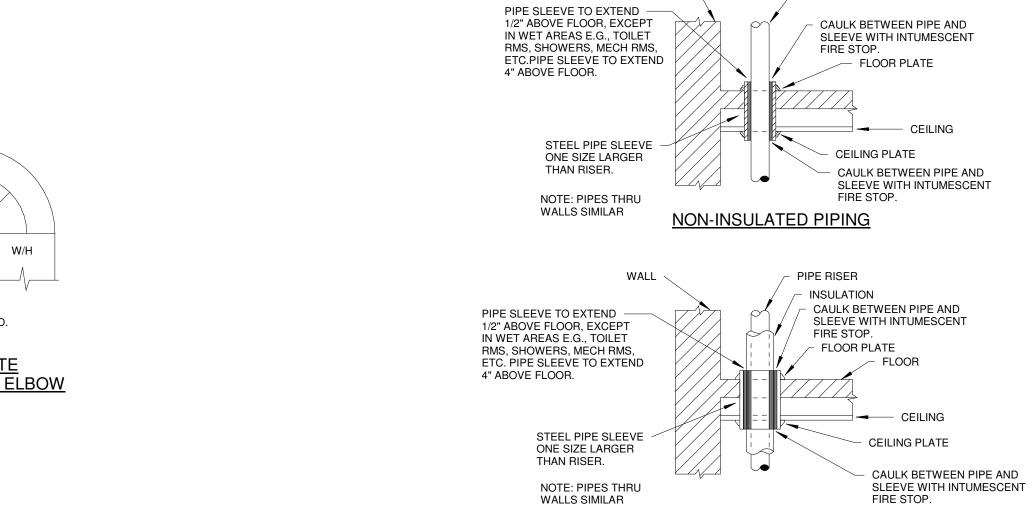
SECTION OF DUCT TO BE LINED AS SHOWN ON PLANS 1" ACCOUSTICAL FIBER GLASS — SECURELY FASTENED TO DUCT WITH WATER-PROOF CEMENT

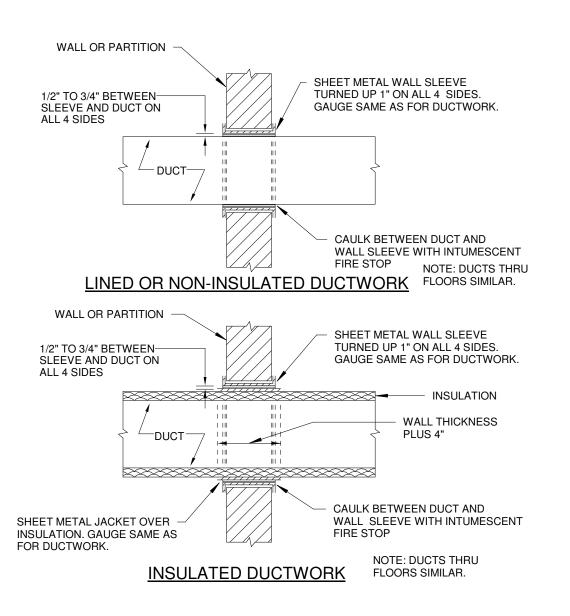




GRAVITY ROOF VENT (GRV) DETAIL







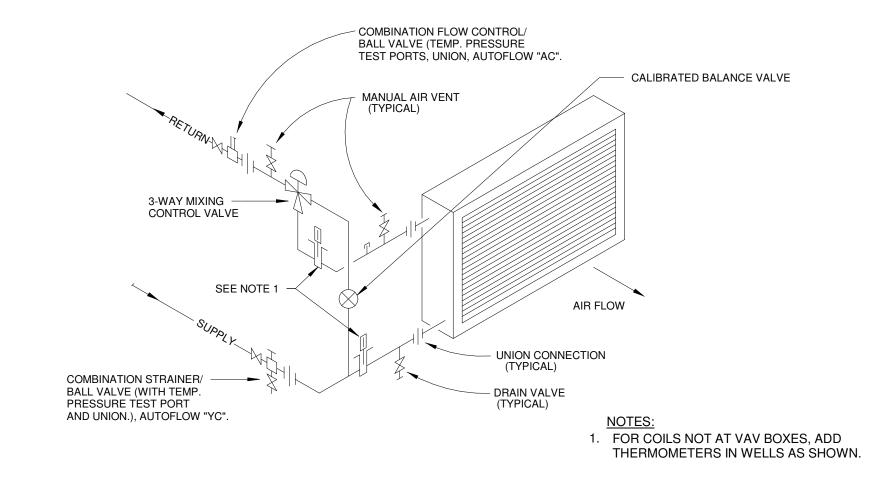
DUCTWORK DETAIL

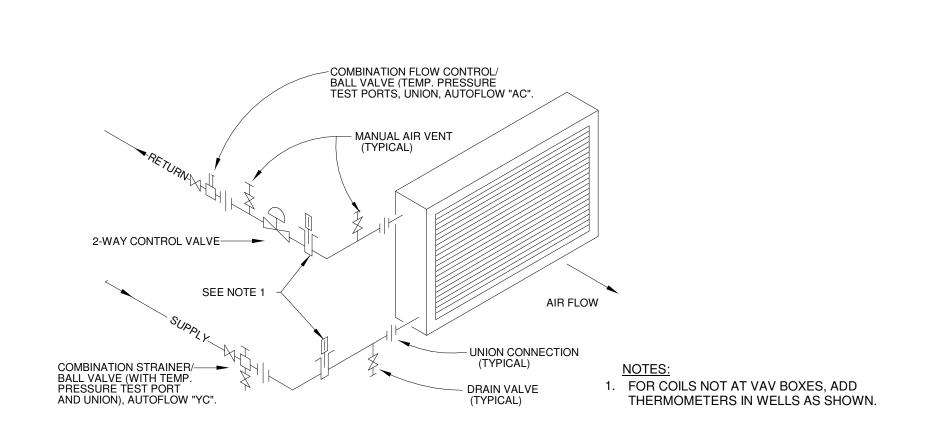
NOT TO SCALE

DETAIL OF PIPING PASSING THRU FLOORS
NOT TO SCALE

- PIPE RISER

DETAIL OF DUCTS PASSING THRU WALLS OR PARTITIONS
NOT TO SCALE





PIPING OF COIL WITH 3-WAY VALVE

PIPING OF HEATING AND COOLING COIL WITH 2-WAY VALVE

PROJECT NO 2203-1 DRAWN BY MAR CHECKED BY ARB

PROJECT NO

2203-1

HVAC DETAILS

SCALE: As indicated SHEET NO

M-401

1" ACOUSTICAL DUCT LINER (TYP) ----AIR GRILLE. REFER TO PLANS — FOR SIZE AND LOCATION (TYP) NOTES:

1. SUPPORT BOOTS INDEPENDENT FROM CEILING/GRID.

ROOF CURB BY MECH. CONTR.

RETURN AIR BOOT

